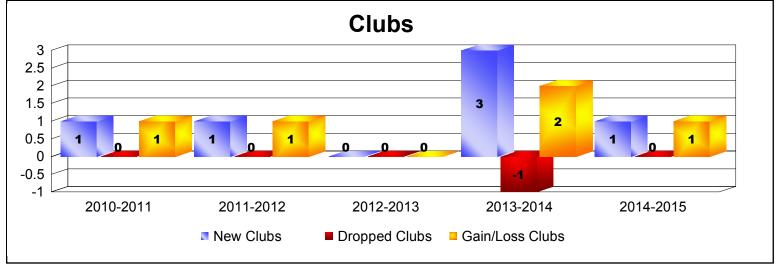
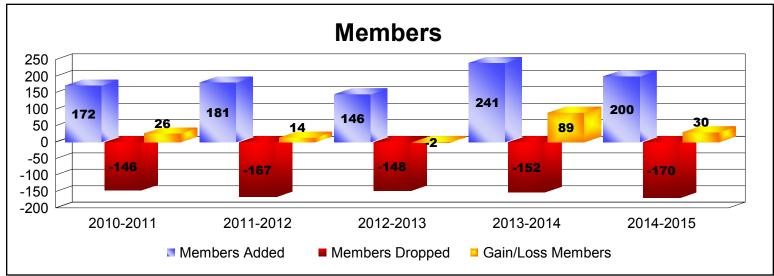
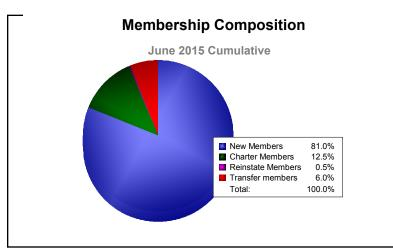
District 111 N

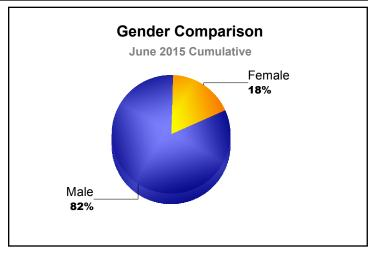
As of June 2015 Cumulative

Year	New Clubs	Dropped Clubs	Gain/ Loss Clubs	New Members	Charter Members	Reinstate Members	Transfer Members	Total Member Added	Total Members Dropped	Gain/ Loss Members
2010-2011	1	0	1	143	21	1	7	172	-146	26
2011-2012	1	0	1	146	22	2	11	181	-167	14
2012-2013	0	0	0	130	0	2	14	146	-148	-2
2013-2014	3	-1	2	159	64	1	17	241	-152	89
2014-2015	1	0	1	162	25	1	12	200	-170	30
Average	1	0	1	148	26	1	12	188	-157	31









MBR0065 Page 1 of 1 7/23/2015 9:09:00AM